



### **#POWERCON2021** Pubblicare applicazioni aziendali utilizzando Azure AD Application Proxy

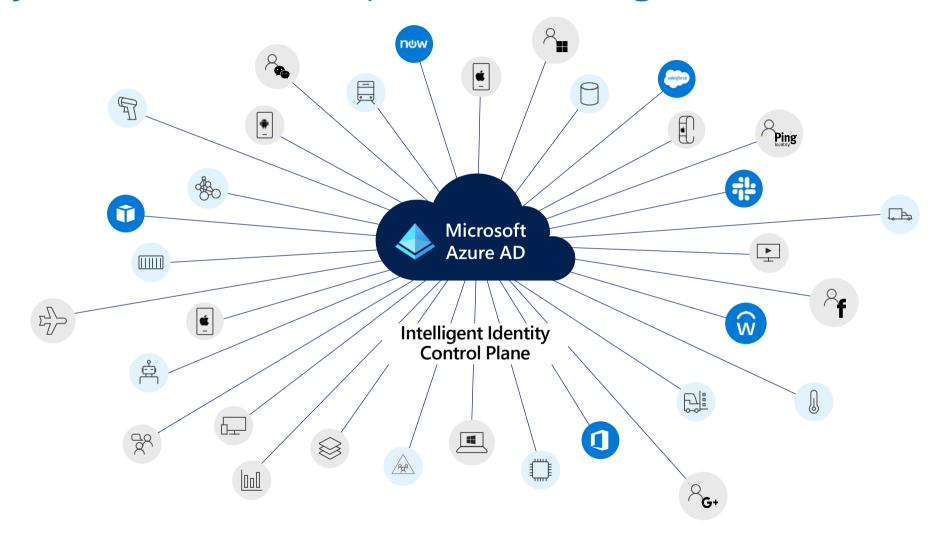
Roberto Tafuri Senior Consultant Nicola Ferrini Microsoft MVP



• Provides secure remote access to on-premises web applications.

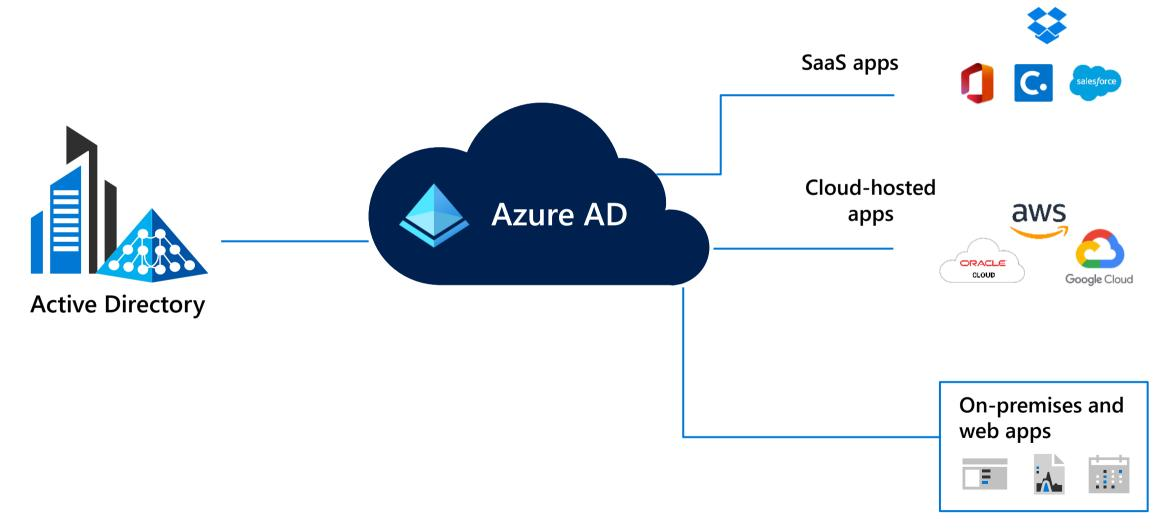
• Using Azure AD Application Proxy to publish onpremises apps for remote users

#### Identity is the control plane for digital transformation

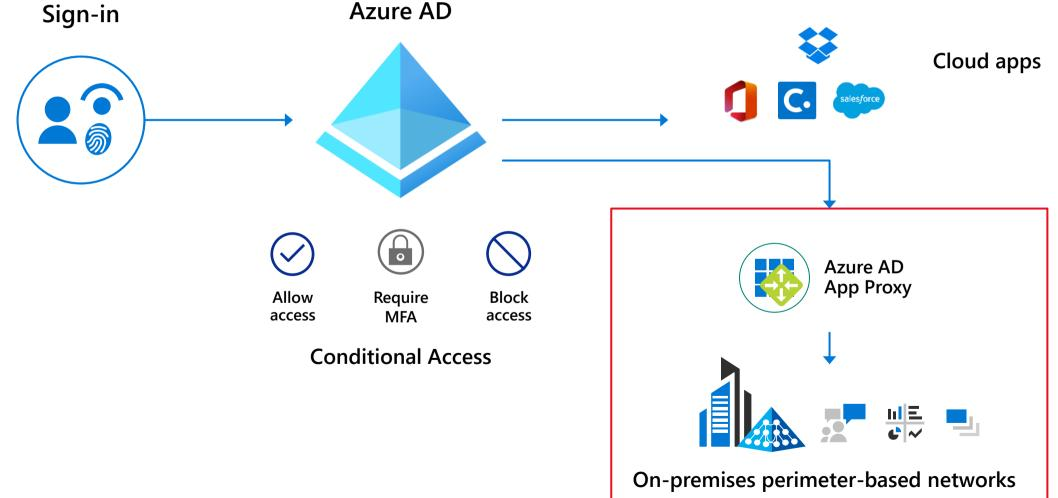


### Manage all your apps from one central location

Gain a single consolidated view across all your applications



# Deliver consistent single sign-on experiences to legacy apps Apps and data





Azure AD Premium P1 in available STANDALONE and is available also in the following plans:

Microsoft 365 Business Premium Microsoft 365 Education E3 + E5 Microsoft 365 Enterprise E3 + E5 Enterprise Mobility + Security (EMS) E3 + E5



Microsoft 365 Licensing: quali funzionalità sono disponibili e confronto tra i piani - ICT Power

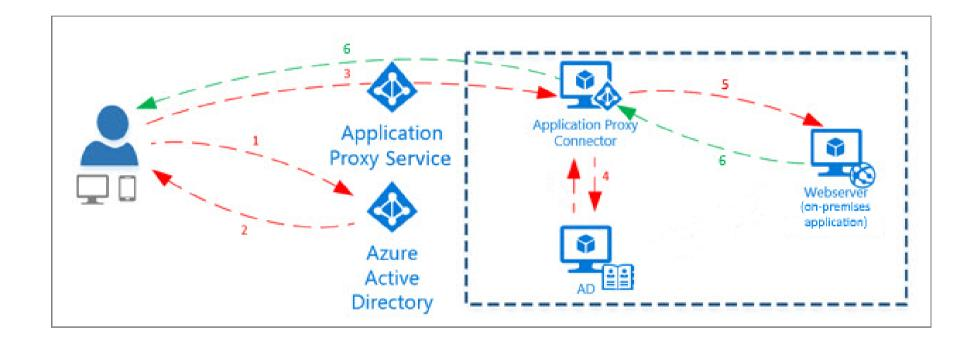
What is Application Proxy?

•Simple to use. Users can access your on-premises applications the same way they access Microsoft 365 and other SaaS apps integrated with Azure AD. <u>You</u> don't need to change or update your applications to work with Application Proxy.

•Secure. Application Proxy <u>doesn't require you to open inbound connections</u> through your firewall.

•**Cost-effective**. On-premises solutions typically require you to set up and maintain demilitarized zones (DMZs), edge servers, or other complex infrastructures. To use Application Proxy, <u>you don't need to change the network infrastructure</u>

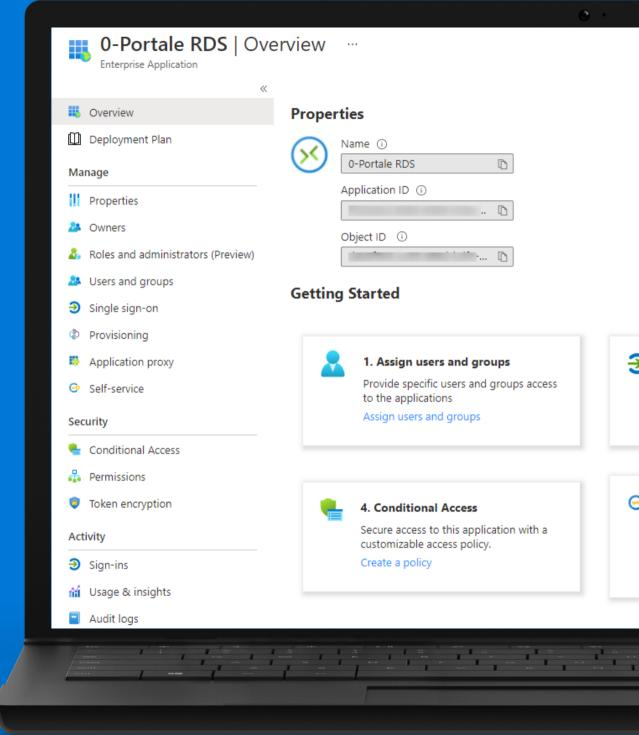
#### How Application Proxy works



<u>Remote access to on-premises apps - Azure AD Application Proxy | Microsoft Docs</u>

## DEMO

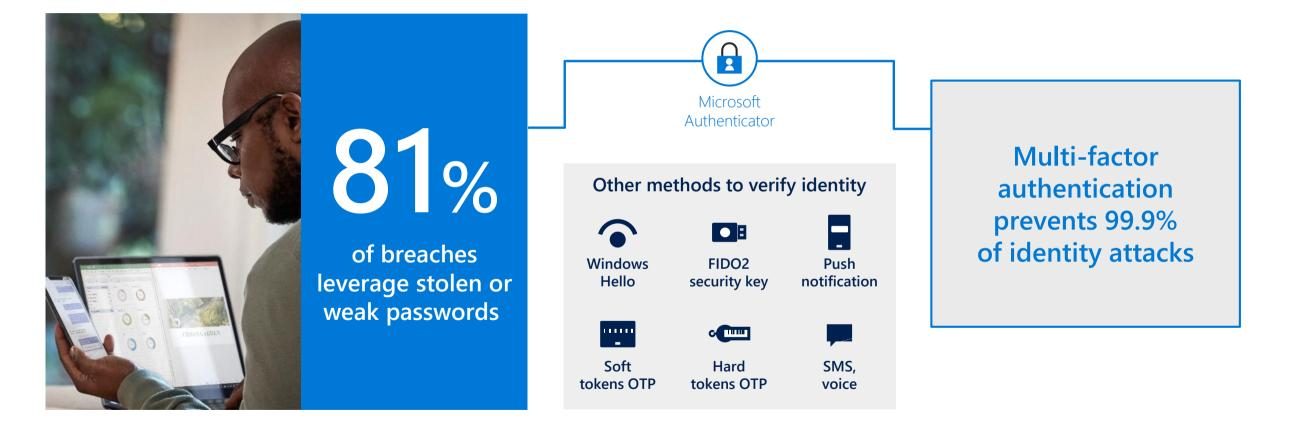
Using Azure AD Application Proxy to publish on-premises apps for remote users





- <u>Esercitazione: Aggiungere un'app locale Application Proxy in Azure Active Directory | Microsoft Docs</u>
- Pubblicare Remote Desktop Services e RemoteApp utilizzando Azure AD Application Proxy ICT Power

#### Strong authentication Verify user identities to establish trust



#### Conditional Access + Identity Protection

#### Real-time risk-based access control

